Product data sheet

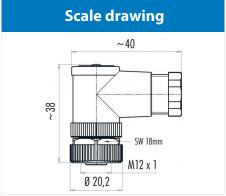
Automation technology - sensors and actuators

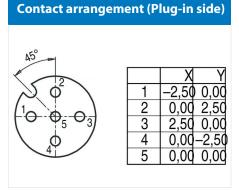


Product description M12-A female angled connector, Contacts: 5, 4.0 - 6.0 mm, not shielded, screw clamp, IP67, UL

Area M12-A series 713
Order number 99 0436 24 05







You can find the component part drawing and assembly instructions on the next page.

Technical data

General values

Connector design Connector locking system Termination Wire gauge (mm) Wire gauge (AWG) Cable outlet Upper limit temperature Lower limit temperature Customs tariff number Packaging Unit

Cable data

Approval 1

female angled connector screw screw clamp max. 0.75 mm² max. 18 4.0 - 6.0 mm 85 °C - 40 °C 85369010 50

UL

Electrical values

Rated current (40 °C) 4 A (3 A UL) Rated voltage 60 V Rated impulse voltage 1500 V Pollution degree Overvoltage category П Insulating material group $> 10^{8} \, \Omega$ Insulation resistance not shielded EMC compliance Degree of protection Mechanical operation > 50 Mating cycles

Material

Contact material Contact plating Contact body material Housing material REACH SVHC CuZn (brass) CuSnZn (Optalloy) PA PA CAS 96-45-7 (Imidazolidine-2-thione) CAS 7439-92-1 (Lead)

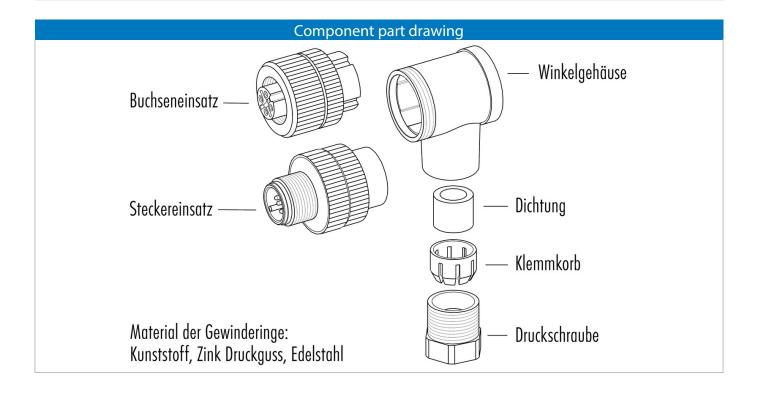
Product data sheet

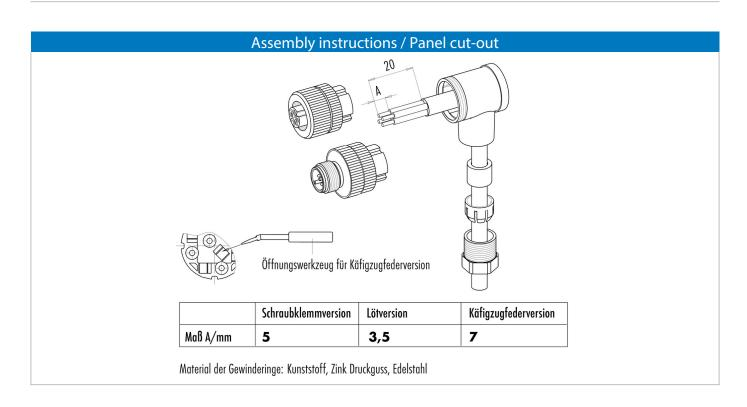
Automation technology - sensors and actuators



Product description M12-A female angled connector, Contacts: 5, 4.0 - 6.0 mm, not shielded, screw clamp, IP67, UL

Area M12-A series 713
Order number 99 0436 24 05





Product data sheet

Automation technology - sensors and actuators



Product description M12-A female angled connector, Contacts: 5, 4.0 - 6.0 mm, not shielded, screw clamp, IP67, UL

Area M12-A series 713
Order number 99 0436 24 05

Security notices

The connectors are designed for use in plant, control system and electrical equipment. The end user is responsible for checking whether the connectors are suitable for use in other applications.

Connectors with degree of protection IP 67 and IP 68 are not suitable for use under water. When used outdoors, the connectors must be separately protected against corrosion. For further information about IP degrees of protection refer to 'Technical support' in the Download Centre.

To lock the cable connector to the equipment connector, the threaded ring is tightened until it is 'finger-tight' (approx. 50 cNm).